APPLICATION OF INTEGRALS

8.1 Overview

This chapter deals with a specific application of integrals to find the area under simple curves, area between lines and arcs of circles, parabolas and ellipses, and finding the area bounded by the above said curves.

8.1.1 The area of the region bounded by the curve y = f(x), x-axis and the lines x = a and x = b (b > a) is given by the formula:

Area =
$$\int_{a}^{b} y dx = \int_{a}^{b} f(x) dx$$

8.1.2 The area of the region bounded by the curve $x = \phi(y)$, y-axis and the lines y = c, y = d is given by the formula:

Area =
$$\int_{0}^{d} x dy = \int_{0}^{d} \phi(y) dy$$

8.1.3 The area of the region enclosed between two curves y = f(x), y = g(x) and the lines x = a, x = b is given by the formula.

Area =
$$\int_{a}^{b} [f(x) - g(x)] dx$$
, where $f(x) \ge g(x)$ in $[a, b]$

8.1.4 If $f(x) \ge g(x)$ in [a, c] and $f(x) \le g(x)$ in [c, b], a < c < b, then

Area =
$$\int_{a}^{c} [f(x) - g(x)] dx + \int_{c}^{b} (g(x) - f(x)) dx$$

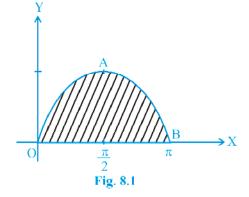
8.2 Solved Examples

Short Answer (S.A.)

Example 1 Find the area of the curve $y = \sin x$ between 0 and π .

Solution We have

Area OAB =
$$\int_{0}^{\pi} y dx = \int_{0}^{\pi} \sin x dx = \left| -\cos x \right|_{0}^{\pi}$$
$$= \cos 0 - \cos \pi = 2 \text{ sq units.}$$



Example 2 Find the area of the region bounded by the curve $ay^2 = x^3$, the y-axis and the lines y = a and y = 2a.

Solution We have

Area BMNC =
$$\int_{a}^{2a} x dy = \int_{a}^{2a} a^{\frac{1}{3}} y^{\frac{2}{3}} dy$$

= $\frac{3a^{\frac{1}{3}}}{5} \left| y^{\frac{5}{3}} \right|_{a}^{2a}$
= $\frac{3a^{\frac{1}{3}}}{5} \left| (2a)^{\frac{5}{3}} - a^{\frac{5}{3}} \right|$
= $\frac{3}{5} a^{\frac{1}{3}} a^{\frac{5}{3}} \left| (2)^{\frac{5}{3}} - 1 \right|$
= $\frac{3}{5} a^{2} \left| 2 \cdot 2^{\frac{2}{3}} - 1 \right|$ sq units.

Example 3 Find the area of the region bounded by the parabola $y^2 = 2x$ and the straight line x - y = 4.

Solution The intersecting points of the given curves are obtained by solving the equations x - y = 4 and $y^2 = 2x$ for x and y.

We have
$$y^2 = 8 + 2y$$
 i.e., $(y - 4)(y + 2) = 0$ which gives $y = 4, -2$ and $x = 8, 2$.

Thus, the points of intersection are (8, 4), (2, -2). Hence

Area =
$$\int_{-2}^{4} \left(4 + y - \frac{1}{2}y^2\right) dy$$

$$= \left| 4y + \frac{y^2}{2} - \frac{1}{6}y^3 \right|_{-2}^4 = 18 \text{ sq units.}$$

Example 4 Find the area of the region bounded by the parabolas $y^2 = 6x$ and $x^2 = 6y$.

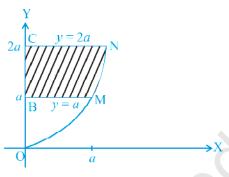


Fig. 8.2

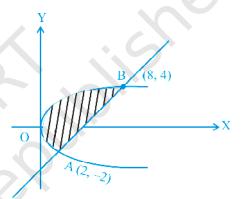


Fig. 8.3

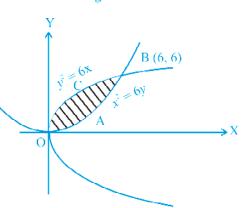


Fig. 8.4

Solution The intersecting points of the given parabolas are obtained by solving these equations for x and y, which are 0(0, 0) and (6, 6). Hence

(0,2)B

(0, -2)

Fig. 8.5

(3, 0)

Area OABC =
$$\int_{0}^{6} \left(\sqrt{6x} - \frac{x^{2}}{6} \right) dx = \left| 2\sqrt{6} \frac{x^{\frac{3}{2}}}{3} - \frac{x^{3}}{18} \right|_{0}^{6}$$

$$= 2\sqrt{6} \frac{(6)^{\frac{3}{2}}}{3} - \frac{(6)^3}{18} = 12 \text{ sq units.}$$

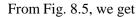
Example 5 Find the area enclosed by the curve $x = 3 \cos t$, $y = 2 \sin t$. **Solution** Eliminating t as follows:

$$x = 3 \cos t$$
, $y = 2 \sin t \Rightarrow \frac{x}{3} = \cos t$,

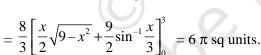
$$\frac{y}{2} = \sin t$$
, we obtain

$$\frac{x^2}{9} + \frac{y^2}{4} = 1$$

which is the equation of an ellipse.



the required area = $4 \int_{0}^{3} \frac{2}{3} \sqrt{9 - x^2} dx$



Long Answer (L.A.)

Example 6 Find the area of the region included between the parabola $y = \frac{3x^2}{4}$ and the line 3x - 2y + 12 = 0.

Solution Solving the equations of the given curves $y = \frac{3x^2}{4}$ and 3x - 2y + 12 = 0,

$$3x^2 - 6x - 24 = 0$$
 \Rightarrow $(x - 4)(x + 2) = 0$

$$\Rightarrow$$
 x = 4, x = -2 which give
y = 12, y = 3

From Fig. 8.6, the required area = area of ABC

$$= \int_{-2}^{4} \left(\frac{12+3x}{2} \right) dx - \int_{-2}^{4} \frac{3x^2}{4} dx$$

$$= \left(6x + \frac{3x^2}{4}\right)_{-2}^4 - \left|\frac{3x^3}{12}\right|_{-2}^4 = 27 \text{ sq units.}$$

Example 7 Find the area of the region bounded by the curves $x = at^2$ and y = 2at between the ordinate coresponding to t = 1 and t = 2. **Solution** Given that $x = at^2$...(i),

$$y = 2at ...(ii) \Rightarrow t = \frac{y}{2a}$$
 putting the

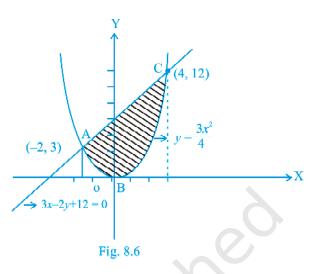
value of t in (i), we get $y^2 = 4ax$

Putting t = 1 and t = 2 in (i), we get x = a, and x = 4a

Required area = 2 area of ABCD =

$$2\int_{a}^{4a} y dx = 2 \times 2\int_{a}^{4a} \sqrt{ax} \, dx$$

$$= 8\sqrt{a} \left| \frac{(x)^{\frac{3}{2}}}{3} \right|^{4a} = \frac{56}{3} a^2 \text{ sq units.}$$



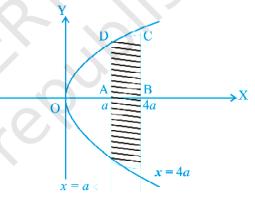


Fig. 8.7

Example 8 Find the area of the region above the x-axis, included between the parabola $y^2 = ax$ and the circle $x^2 + y^2 = 2ax$.

Solution Solving the given equations of curves, we have

$$x^2 + ax = 2ax$$

or
$$x = 0$$
, $x = a$, which give

$$y = 0.$$
 $y = \pm a$

$$v = \pm a$$

From Fig. 8.8 area ODAB =

$$\int_{0}^{a} \left(\sqrt{2ax - x^{2}} - \sqrt{ax} \right) dx$$

Let $x = 2a \sin^2\theta$. Then $dx = 4a \sin\theta \cos\theta d\theta$ and

$$x = 0, \Rightarrow \theta = 0, \ x = a \Rightarrow \theta = \frac{\pi}{4}$$
.

Again,
$$\int_{0}^{a} \sqrt{2ax - x^{2}} dx$$

$$= \int_{0}^{\frac{\pi}{4}} (2a\sin \cos \theta) (4a\sin\theta \cos \theta) d\theta$$

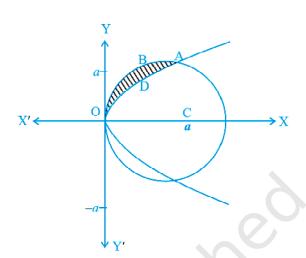


Fig. 8.8

$$= a^{2} \int_{0}^{\frac{\pi}{4}} (1 - \cos 4\theta) d\theta = a^{2} \left(\theta - \frac{\sin 4\theta}{4} \right)_{0}^{\frac{\pi}{4}} = \frac{\pi}{4} a^{2}.$$

Further more,

$$\int_{0}^{a} \sqrt{ax} \, dx = \sqrt{a} \frac{2}{3} \left(x^{\frac{3}{2}} \right)_{0}^{a} = \frac{2}{3} a^{2}$$

Thus the required area = $\frac{1}{4}a^2 - \frac{2}{3}a^2 = a^2\left(\frac{\pi}{4} - \frac{2}{3}\right)$ sq units.

Example 9 Find the area of a minor segment of the circle $x^2 + y^2 = a^2$ cut off by the line $x = \frac{a}{2}$.

Solution Solving the equation $x^2 + y^2 = a^2$ and $x = \frac{a}{2}$, we obtain their points of

intersection which are $\left(\frac{a}{2}, \sqrt{3} \frac{a}{2}\right)$ and $\left(\frac{a}{2}, -\frac{\sqrt{3}a}{2}\right)$.

Hence, from Fig. 8.9, we get

Required Area = 2 Area of OAB =
$$2 \int_{\frac{a}{2}}^{a} \sqrt{a^2 - x^2} dx$$

$$= 2\left[\frac{x}{2}\sqrt{a^2 - x^2} + \frac{a^2}{2}\sin^{-1}\frac{x}{a}\right]_{\frac{a}{2}}^{a}$$

$$= 2\left[\frac{a^2}{2} \cdot \frac{1}{2} - \frac{a}{4} \cdot a \cdot \frac{\sqrt{3}}{2} - \frac{a^2}{2} \cdot \frac{1}{6}\right]$$

$$= \frac{a^2}{12}\left(6 - 3\sqrt{3} - 2\right)$$

$$= \frac{a^2}{12}\left(4 - 3\sqrt{3}\right) \text{ sq units.}$$

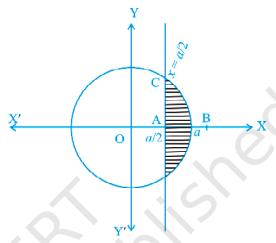


Fig. 8.9

Objective Type Questions

Choose the correct answer from the given four options in each of the Examples 10 to 12.

Example 10 The area enclosed by the circle $x^2 + y^2 = 2$ is equal to

- (A) 4π sq units
- (B) $2\sqrt{2}$ sq units
- (C) $4\pi^2$ sq units
- (D) 2π sq units

Solution Correct answer is (D); since Area = $4\int_{0}^{\sqrt{2}} \sqrt{2-x^2}$

$$= 4 \left(\frac{x}{2} \sqrt{2 - x^2} + \sin^{-1} \frac{x}{\sqrt{2}} \right)_0^{\sqrt{2}} = 2\pi \text{ sq. units.}$$

Example 11 The area enclosed by the ellipse $\frac{x^2}{a^2} + \frac{y^2}{b^2} = 1$ is equal to

- (A) $\pi^2 a b$
- (B) πab
- (C) $\pi a^2 b$
- (D) πab^2

Solution Correct answer is (B); since Area = $4\int_{0}^{a} \frac{b}{a} \sqrt{a^2 - x^2} dx$

$$= \frac{4b}{a} \left[\frac{x}{2} \sqrt{a^2 - x^2} + \frac{a^2}{2} \sin^{-1} \frac{x}{a} \right]_0^a = \pi ab.$$

Example 12 The area of the region bounded by the curve $y = x^2$ and the line y = 16

(A)
$$\frac{32}{3}$$

(B)
$$\frac{256}{3}$$

(C)
$$\frac{64}{3}$$

(D)
$$\frac{128}{3}$$

Solution Correct answer is (B); since Area = $2\int_{0}^{16} \sqrt{y} dy$

Fill in the blanks in each of the Examples 13 and 14.

Example 13 The area of the region bounded by the curve $x = y^2$, y-axis and the line y = 3 and y = 4 is _____.

Solution $\frac{37}{3}$ sq. units

Example 14 The area of the region bounded by the curve $y = x^2 + x$, x-axis and the line x = 2 and x = 5 is equal to _____.

Solution $\frac{297}{6}$ sq. units

8.3 EXERCISES

Short Answer (S.A.)

- 1. Find the area of the region bounded by the curves $y^2 = 9x$, y = 3x.
- 2. Find the area of the region bounded by the parabola $y^2 = 2px$, $x^2 = 2py$.
- 3. Find the area of the region bounded by the curve $y = x^3$ and y = x + 6 and x = 0.
- **4.** Find the area of the region bounded by the curve $y^2 = 4x$, $x^2 = 4y$.
- 5. Find the area of the region included between $y^2 = 9x$ and y = x
- **6.** Find the area of the region enclosed by the parabola $x^2 = y$ and the line y = x + 2
- 7. Find the area of region bounded by the line x = 2 and the parabola $y^2 = 8x$
- **8.** Sketch the region $\{(x, 0) : y = \sqrt{4 x^2} \}$ and x-axis. Find the area of the region using integration.
- 9. Calcualte the area under the curve $y = 2\sqrt{x}$ included between the lines x = 0 and x = 1
- 10. Using integration, find the area of the region bounded by the line 2y = 5x + 7, x-axis and the lines x = 2 and x = 8.

- 11. Draw a rough sketch of the curve $y = \sqrt{x-1}$ in the interval [1, 5]. Find the area under the curve and between the lines x = 1 and x = 5.
- 12. Determine the area under the curve $y = \sqrt{a^2 x^2}$ included between the lines x = 0 and x = a.
- 13. Find the area of the region bounded by $y = \sqrt{x}$ and y = x.
- 14. Find the area enclosed by the curve $y = -x^2$ and the straight lilne x + y + 2 = 0.
- Find the area bounded by the curve $y = \sqrt{x}$, x = 2y + 3 in the first quadrant and x-axis.

Long Answer (L.A.)

- 16. Find the area of the region bounded by the curve $y^2 = 2x$ and $x^2 + y^2 = 4x$.
- 17. Find the area bounded by the curve $y = \sin x$ between x = 0 and $x = 2\pi$.
- Find the area of region bounded by the triangle whose vertices are (-1, 1), (0, -1)5) and (3, 2), using integration.
- 19. Draw a rough sketch of the region $\{(x, y): y^2 \le 6ax \text{ and } x^2 + y^2 \le 16a^2\}$. Also find the area of the region sketched using method of integration.
- Compute the area bounded by the lines x + 2y = 2, y x = 1 and 2x + y = 7.
- Find the area bounded by the lines y = 4x + 5, y = 5 x and 4y = x + 5.
- 22. Find the area bounded by the curve $y = 2\cos x$ and the x-axis from x = 0 to $x = 2\pi$.
- 23. Draw a rough sketch of the given curve y = 1 + |x + 1|, x = -3, x = 3, y = 0 and find the area of the region bounded by them, using integration.

Objective Type Questions

Choose the correct answer from the given four options in each of the Exercises 24 to 34.

- 24. The area of the region bounded by the y-axis, $y = \cos x$ and $y = \sin x$, $0 \le x \le \frac{\pi}{2}$ is
 - (A) $\sqrt{2}$ sq units
- (B) $(\sqrt{2} + 1)$ sq units
- (C) $(\sqrt{2} 1)$ sq units
- (D) $(2\sqrt{2}-1)$ sq units
- 25. The area of the region bounded by the curve $x^2 = 4y$ and the straight line x = 4y - 2 is
- (A) $\frac{3}{8}$ sq units (B) $\frac{5}{8}$ sq units (C) $\frac{7}{8}$ sq units (D) $\frac{9}{8}$ sq units
- 26. The area of the region bounded by the curve $y = \sqrt{16 x^2}$ and x-axis is
 - (A) 8 sq units
- (B) $20\pi \text{sq units}$ (C) $16\pi \text{ sq units}$
- (D) 256π sq units

27. Area of the region in the first quadrant enclosed by the x-axis, the line y = xand the circle $x^2 + y^2 = 32$ is

(A) 16π sq units (B) 4π sq units (C) 32π sq units (D) 24 sq units

- Area of the region bounded by the curve $y = \cos x$ between x = 0 and $x = \pi$ is (B) 4 sq units (C) 3 sq units (D) 1 sq units (A) 2 sq units
- The area of the region bounded by parabola $y^2 = x$ and the straight line 2y = x is
 - (B) 1 sq units (C) $\frac{2}{3}$ sq units (D) $\frac{1}{3}$ sq units (A) $\frac{4}{3}$ sq units
- 30. The area of the region bounded by the curve $y = \sin x$ between the ordinates

x = 0, $x = \frac{1}{2}$ and the x-axis is

- (A) 2 sq units
- (B) 4 sq units (C) 3 sq units (D) 1 sq units
- The area of the region bounded by the ellipse $\frac{x^2}{25} + \frac{y^2}{16} = 1$ is
 - (A) 20π sq units (B) $20\pi^2$ sq units
 - (C) $16\pi^2$ sq units (D) 25π sq units
- The area of the region bounded by the circle $x^2 + y^2 = 1$ is
 - (A) 2π sq units
- (B) π sq units (C) 3π sq units (D) 4π sq units
- 33. The area of the region bounded by the curve y = x + 1 and the lines x = 2 and x = 3 is
 - (A) $\frac{7}{2}$ sq units (B) $\frac{9}{2}$ sq units (C) $\frac{11}{2}$ sq units (D) $\frac{13}{2}$ sq units
- 34. The area of the region bounded by the curve x = 2y + 3 and the y lines. y = 1 and y = -1 is
 - (A) 4 sq units (B) $\frac{3}{2}$ sq units (C) 6 sq units (D) 8 sq units