

New words

mighty | pleasant | kindness | peaceful | ocean



- A. Say all the words that come to your mind when you think of the word 'water'.
- B. We all use water for many things. Discuss about it in the class.

Look at the pictures and describe what you see.



Note to the teacher

• Help children notice the difference between day and night. You may ask questions such as 'Can you see colours at night?'





A. Listen to the directions and fill the colours.



Note to the teacher

- Give instructions to the children in simple English. Repeat the instructions for clarity.
- Pause for some time before giving the next instruction.

Colour the birds.

Colour the leaves.


Colour the plant.

• Let them use any colour.





A. Draw one thing you feel would help us make our earth a more beautiful place.






A. Answer the following questions.

1. Match the words in Column A with words in Column B and complete the phrases from the poem.

Column A	Column B
grains of	kindness
drops of	sand
deeds of	love
words of	water

2. In the poem we talked about 'drops of water'. We use the word 'drops' with liquid. Circle the words for which you can use 'drops of'.

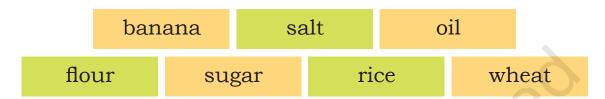


Fil.	I in the blanks,	choosing words from the bo	х.	
1.	A	of milk	bag	
2.	A	of bread	tube	
3.	A	of toothpaste	cup	
4.	Α	of pencils	box	
5.	A	of clothes	slice	
giv cap	en space. Remo pital letter and	ember to begin the sentence	with a	
1.	. Raghav book took his			
	Raghav took his bo	ook.		
2.	went Ramona	school to		
3.	they wearing are black both shoes			
4.	very these beautiful are butterflies			
5.	Moti go for a walk to likes			
	 1. 2. 3. 4. 5. Reagive cap don 1. 2. 3. 4. 	 A A A A A A A Rearrange the worgiven space. Reme capital letter and done for you. Raghav book to Raghav took his book to Raghav took his book and took his book to Raghav took hi	 Raghav book took his Raghav took his book. went Ramona school to they wearing are black both shoes very these beautiful are butterflies 	



Project work

A. Ask people at home to allow you to touch and feel the following things in the kitchen



Choose any one that seems 'grainy'. Bring it to the class next day.



Note to the teacher

• Parents/guardians of the children need to be involved in the above activity. Explain to them that the children have to touch and notice the grainy texture of things.