


Chapter 2. Badal and Moti



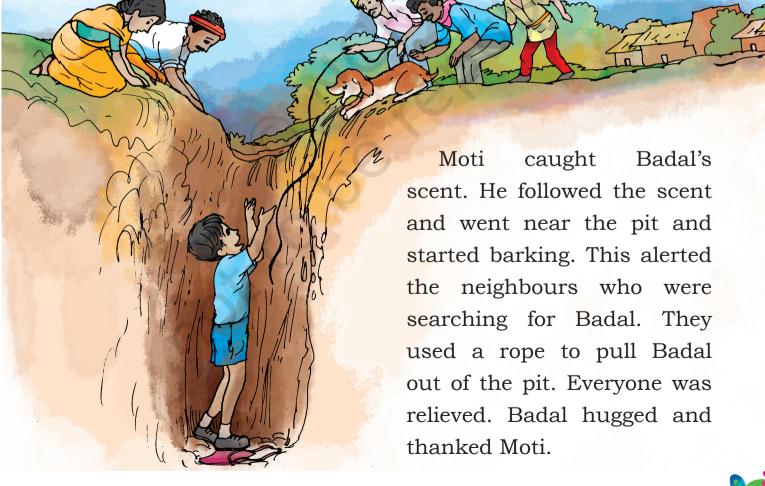




Badal brought him home. "Can this puppy stay with us, Maa?" asked Badal. "Yes beta. but only if you promise to take care of the puppy", said his mother with a smile. Badal and his mother named the puppy Moti. As days went by, Moti grew up and loved Badal. They became best friends. They ate and played together. Moti followed Badal wherever. he went. They played their favourite games together.

One rainy day, while Badal was on his way home from school, he slipped on the muddy lane and fell into a deep pit. He tried hard, but could not come out of the pit. Badal's mother was worried when he did not come home in time. Moti too was waiting at the gate. Badal's mother gathered the neighbours to help search for him. Moti too accompanied them.







A. Answer the following.

- 1. What did Badal come across by the side of the road?
- 2. What did Badal and his mother name the puppy?
- 3. What did Badal fall into?
- 4. How did Moti find Badal?
- 5. Write 'T' for true and 'F' for false.
 - a) Badal lived with his grandmother. ()
 - b) Moti grew up and loved Badal. ()
 - c) Badal's mother was worried when he did not come home in time.
 - d) Moti caught Badal's photo.
 - e) Badal hugged his puppy Moti and thanked him.



B. Think and discuss in pairs.

- Do you remember when you fell down last time? How did you fall? Who picked you up? Share your experiences.
- 2. Do you have a pet? Do you know someone who has a pet?
- If you were allowed to keep any animal as a pet, which animal would you choose? Why?



jump+ed= jumped

A. Look at the following words from the lesson.

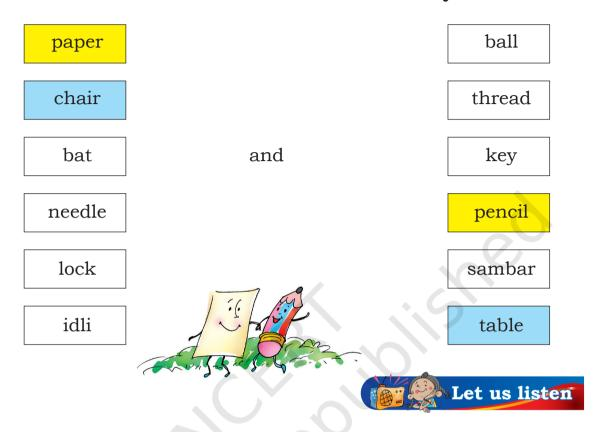
lived	loved	played	gathered	thanked
nvcu	10004	played	gatilerea	tilaliked

Notice that all these words end with 'ed'. All these actions have already happened.

Add 'ed' and write:

Note to the teacher

Informally introduce the concept of past tense. Encourage learners to recall their actions from the previous day. B. Match the words to make pairs. Colour each pair with the same colour. Two have been done for you.



A. Your teacher will read out the story of Badal and Moti once again to you. Now read the following sentences and number them in the sequence of the story.

The first sentence has already been marked for you.

One rainy day, he slipped and fell into a deep pit.	()
Badal and his mother named the puppy Moti.	()
Badal hugged Moti.	()
Badal came across a puppy by the side of the road.	(1)
Moti accompanied Badal's mother to search for him.	()
Moti followed Badal's scent and went near the pit and started barking.	()



Talk in pairs about what you do every day:

- before you come to the school;
- during the school hours;
- after going back home.

B. You may use the following clues.

2.				
0	I b	reakfast and I	7	_ to school.
	After that, I ta	ke a a	nd dress ı	up for school
	Then I	my teeth ai	nd go to th	ne
1.	Every day I	up at	in t	he morning.




A. Look at the pictures. They show a story of two friends: a pigeon and an ant. But the pictures are jumbled up. Number them to get the correct order to make a story.














B. Now fill in the blanks using the words in the box to complete the story.

10	eaf	flew	branch	climbed	fell	stream	hunter
A	dove	was re	esting on a	a	of a	tree near	a
		An	ant	int	o the	stream aı	nd
cri	ed fo	r help.	The dove	dropped a		into t	he
str	eam.	The an	ıt	on the leaf	and la	nded safe	ly.
An	othe	r day th	e ant saw a	ı	aiming	at the dov	ve.
Sh	e qui	ickly cli	mbed up a	nd bit the l	nunter'	's hand. T	he
dov	ve		away u	nhurt.			
Lo	ok at	t these	sentences	s from the	lesson	Q	
"Ca	an th	is pup	oy stay witl	n us, Maa?'	,		
"Ye	es be	ta, but	only if you	promise to	take c	are of the	puppy."
Ad	da?	or a .	to the follo	wing:		Γ	
1.	The	sun ri	ses in the e	east			
2.	Wh	at is yo	ur name _				
3.	I lik	ce to ea	t mangoes				
4.	May	y I borr	ow your Er	nglish textb	ook		The state of the s
5.	Bri	nda and	d Namrata	are good fri	iends _		Some
6.	Wh	ose sho	es are thes	se			5


Note to the teacher

Introduce the terms 'question' and 'statement' while explaining the punctuation marks.



C.

C. Complete the following conversation between two children.





A. Look at the picture below. It shows three children playing. Would you like to add anything to this picture? Use your crayons or colour pencils to add to the picture.

